# Analysis on Student's Satisfaction Feedback Responses

## DR. SR Chandrasekhar Institute of Speech and Hearing

Lingarajapuram, Bangalore – 84

## Date of analysis: 01/08/2022

		(	Options of	answers i	n percentage	9		
SI	Nature of questions	Α	В	С	D	E	Scale of	% of
no:		Excellent	Very Good	Good	Average	Below Average	opinion	opinion
1	Punctuality in the class	53.1	19.2	23.4	3.6	0.4	Excellent, very Good & Good	95.7
2	Regularity in the class	53.1	19.7	22.4	3.7	0.9	Excellent, very Good & Good	95.2
3	Complete syllabus of the course in time	52.5	21.0	22.1	3.0	1.1	Excellent, very Good & Good	95.6
4	Scheduled organization of assignments, class test, quiz and seminars	50.3	22.1	22.5	3.8	1.0	Excellent, very Good & Good	94.9
5	Make alternative arrangement of class in his/her absence	51.5	21.5	22.7	3.5	0.7	Excellent, very Good & Good	95.7
6	Focus on syllabus	52.3	20.8	22.1	3.6	0.8	Excellent, very Good & Good	95.2
7	Self confidence	53.5	20.8	22.1	3.2	0.3	Excellent, very Good & Good	96.4
8	Communicative skills	52.4	20.0	20.8	3.7	0.3	Excellent, very Good & Good	93.2

					r	1		
9	Conducting the classroom discussions	52.7	21.0	21.9	3.7	0.5	Excellent, very Good & Good	95.6
10	Teaching the subject matter	53.1	20.3	22.0	3.7	0.6	Excellent, very Good & Good	95.4
11	Delivery of structured lecture	53.2	19.5	22.8	3.6	0.4	Excellent, very Good & Good	95.5
12	Skill of linking subject to the life experience and creating interest in the subject	52.7	20.3	22.8	3.7	0.9	Excellent, very Good & Good	95.8
13	Refers to latest development in the field	53.3	20.1	22.5	4.2	0.6	Excellent, very Good & Good	95.9
14	Use of teaching aids(OHP/ blackboard/PPT's)	56.7	16.9	22.2	3.5	0.5	Excellent, very Good & Good	95.8
15	Blackboard/ whiteboard work in terms of legibility, visibility and structure	54.0	19.6	23.0	2.6	0.5	Excellent, very Good & Good	96.6
16	Use of innovative teaching methods	54.9	20.0	21.0	3.4	0.4	Excellent, very Good & Good	95.9
17	Shares the answers of class test or sessional test questions after the conduct of the class test/sessional test	54.2	18.8	23.2	2.9	0.7	Excellent, very Good & Good	96.2
18	Shows the evaluated answer books of class tests to the students	54.8	19.0	22.4	2.9	0.7	Excellent, very Good & Good	96.2
19	Make sure that he/she is being understood	55.2	19.2	21.8	3.1	0.4	Excellent, very Good & Good	96.2
20	Helping approach towards	56.5	18.0	20.9	3.9	0.5	Excellent,	95.4

	varied academic interest of students						very Good & Good	
21	Helps student in providing study material which is not readily available in the text books say through e- resources, e-journals, reference books, open course, wares etc.	54.5	19.5	21.8	3.4	0.5	Excellent, very Good & Good	95.8
22	Helps students irrespective of ethnicity and culture/background	56.4	18.8	20.7	3.4	0.5	Excellent, very Good & Good	95.9
23	Helps students irrespective of gender	58.0	17.9	20.6	2.9	0.4	Excellent, very Good & Good	96.5
24	Helps students facing physical, emotional and learning challenges	57.2	18.3	21.2	2.7	0.3	Excellent, very Good & Good	96.7
25	Approach towards developing professional skills among students	55.9	18.4	22.1	2.7	0.6	Excellent, very Good & Good	96.4
26	Helps students in realizing career goals	55.4	19.0	22.3	2.4	0.6	Excellent, very Good & Good	96.7
27	Helps students in realizing their strengths and developmental needs	56.2	18.4	21.8	3.0	0.4	Excellent, very Good & Good	96.4
28	Regular checking of clinical logbooks/note books	43.3	27.1	23.1	4.6	1.2	Excellent, very Good & Good	93.5
29	Availability of teacher in the Clinical for whole duration of Clinic/therapy hours	47.6	24.6	23.2	3.6	0.6	Excellent, very Good & Good	95.4
30	Helping the students in conducting assessments through set of instructions or demonstrations	49.3	23.3	22.4	4.2	0.5	Excellent, very Good & Good	95

		Ave	rage Rating	5				95.7
38	Enhances learning by judicious reinforcement mechanism	52.0	20.5	23.9	3.0	0.3	Excellent, very Good & Good	96.4
37	Tendency of inviting opinion and question on subject matter from students	51.9	20.2	23.9	3.1	0.6	Excellent, very Good & Good	96
36	Skills of addressing inappropriate behavior of student	50.4	22.5	22.9	3.1	1.0	Excellent, very Good & Good	95.8
35	Students participation in the class	51.6	22.0	21.9	3.4	0.9	Excellent, very Good & Good	95.5
34	Control mechanism in effectively conducting the class	50.8	20.9	24.3	3.1	0.7	Excellent, very Good & Good	96
33	Takes interests in conduct of Laboratory seminars, group discussions etc.	51.8	19.1	24.4	3.7	0.7	Excellent, very Good & Good	95.3
32	Follows open ended approach for conducting the experiments	51.3	21.2	23.2	3.4	0.6	Excellent, very Good & Good	95.7
31	Helps students in exploring the area of study involved in the Clinics	51.1	22.3	22.0	3.7	0.6	Excellent, very Good & Good	95.4

### Summary:

- I. On an average, around 96% of the students gave good feedback comment on each faculty members.
- II. Average percentage of students who rated "average" & "below average" is 3.9.

# Analysis on Student's Satisfaction Feedback Responses

## DR. SR Chandrasekhar Institute of Speech and Hearing

### Lingarajapuram, Bangalore – 84

Date of analysis: 01/08/2022

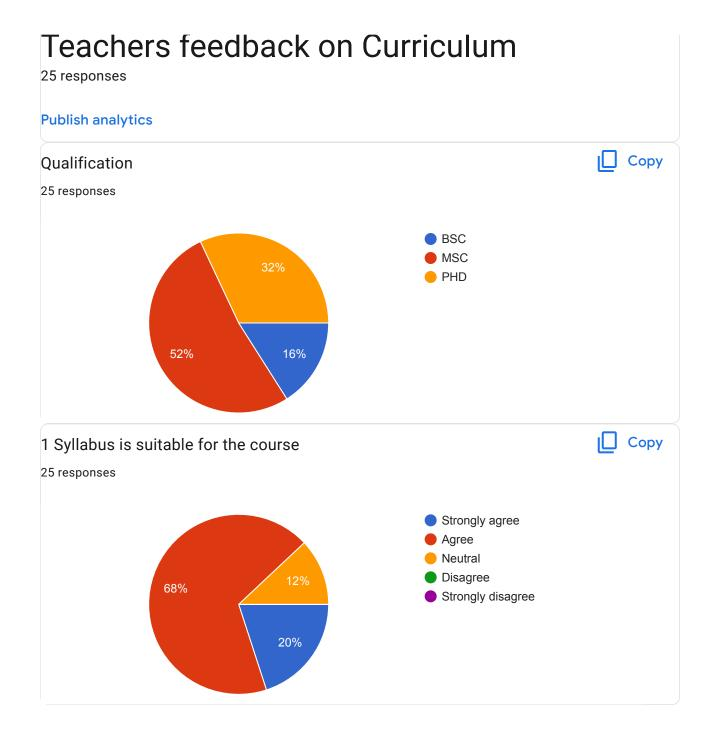
		0	ptions of <i>l</i>					
SI	Nature of Questions	А	В	С	D	E	Scale of	% of
No:		Excellent	Very Good	Good	Average	Below Average	Opinion	Opinion
1	Punctuality in the class	42.4	27.3	27.0	2.1	1.0	Excellent, Very Good & Good	96.7
2	Regularity in the class	40.9	27.3	26.4	2.9	1.1	Excellent, Very Good & Good	94.6
3	Self-confidence	43.0	27.6	25.3	2.0	1.4	Excellent, Very Good & Good	95.9
4	Communication skills	43.2	26.8	25.6	3.0	1.2	Excellent, Very Good & Good	95.6
5	Conducting the clinical discussions	42.6	26.6	26.2	3.2	1.2	Excellent, Very Good & Good	95.4
6	Teaching the subject matter	42.4	27.3	25.7	3.0	1.3	Excellent, Very Good & Good	95.4
7	Refers to latest developments in the field	41.5	25.0	28.0	3.0	1.4	Excellent, Very Good & Good	94.5
8	Uses of innovative teaching methods	46.5	22.5	27.0	2.7	1.1	Excellent, Very Good &	96

							Good	
9	Makes sure that he/she is being understood	46.1	23.6	26.0	3.0	1.1	Excellent, Very Good & Good	95.7
10	Helping approach towards varied academic and clinical interests of students	46.3	23.6	26.1	2.5	1.3	Excellent, Very Good & Good	96
11	Helps students irrespective of ethnicity and culture/background	46.8	24.1	25.3	2.5	1.1	Excellent, Very Good & Good	96.2
12	Helps students irrespective of gender	47.1	23.4	25.4	1.5	1.4	Excellent, Very Good & Good	95.9
13	Helps students facing physical, emotional and learning challenges	45.4	24.3	25.9	2.6	1.6	Excellent, Very Good & Good	95.6
14	Approach towards developing professional skills among students	45.6	24.8	25.5	2.7	1.3	Excellent, Very Good & Good	95.9
15	Helps students in realizing career goals	45.3	24.1	26.1	2.9	1.3	Excellent, Very Good & Good	95.5
16	Helps students in realizing their strengths and developmental needs	44.7	24.2	26.7	2.8	1.4	Excellent, Very Good & Good	95.6
17	Regular checking of clinical logbooks/note books	34.5	32.1	29.0	2.7	1.5	Excellent, Very Good & Good	95.6
18	Availability of teacher in the Clinical for whole duration of	37.7	30.2	28.2	2.4	1.2	Excellent, Very Good & Good	96.1

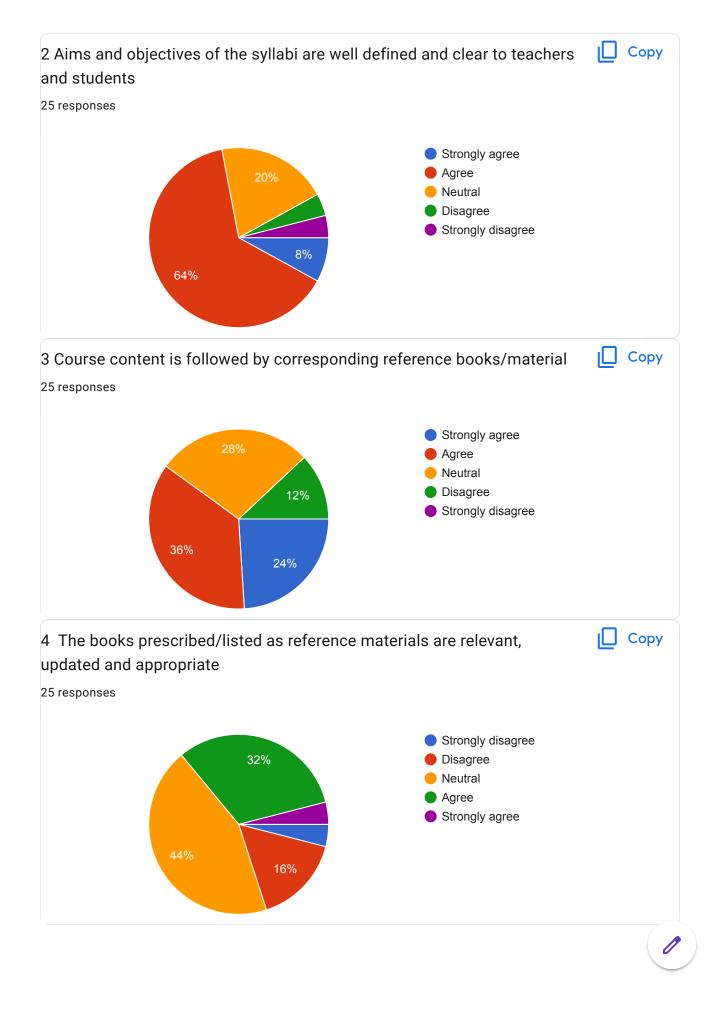
			Average R	ating	1	1		95.6
27	Enhances learning by judicious reinforcement mechanism	40.8	26.2	28.3	3.0	1.4	Excellent, Very Good & Good	95.3
26	Tendency of inviting opinion and question on subject matter from students	40.9	25.8	28.9	2.9	1.2	Excellent, Very Good & Good	95.6
25	Skills of addressing inappropriate behavior of student	40.7	26.2	28.4	3.2	1.2	Excellent, Very Good & Good	95.3
24	Students participation in the clinics	40.4	26.5	28.3	2.7	1.1	Excellent, Very Good & Good	95.2
23	Control mechanism in effectively conducting the clinics	40.2	27.0	27.9	3.3	1.3	Excellent, Very Good & Good	95.1
22	Takes interests in conduct of Laboratory seminars, group discussions etc.	39.9	26.1	29.4	2.7	1.3	Excellent, Very Good & Good	95.4
21	Follows open ended approach for conducting the experiments	40.3	27.6	28.2	2.3	1.3	Excellent, Very Good & Good	96.1
20	Helps students in exploring the area of study involved in the Clinics	40.2	28.4	27.2	2.8	1.3	Excellent, Very Good & Good	95.8
19	Helping the students in conducting assessments through set of instructions	39.5	27.7	28.5	2.7	1.3	Excellent, Very Good & Good	95.7
	Clinic/therapy hours							

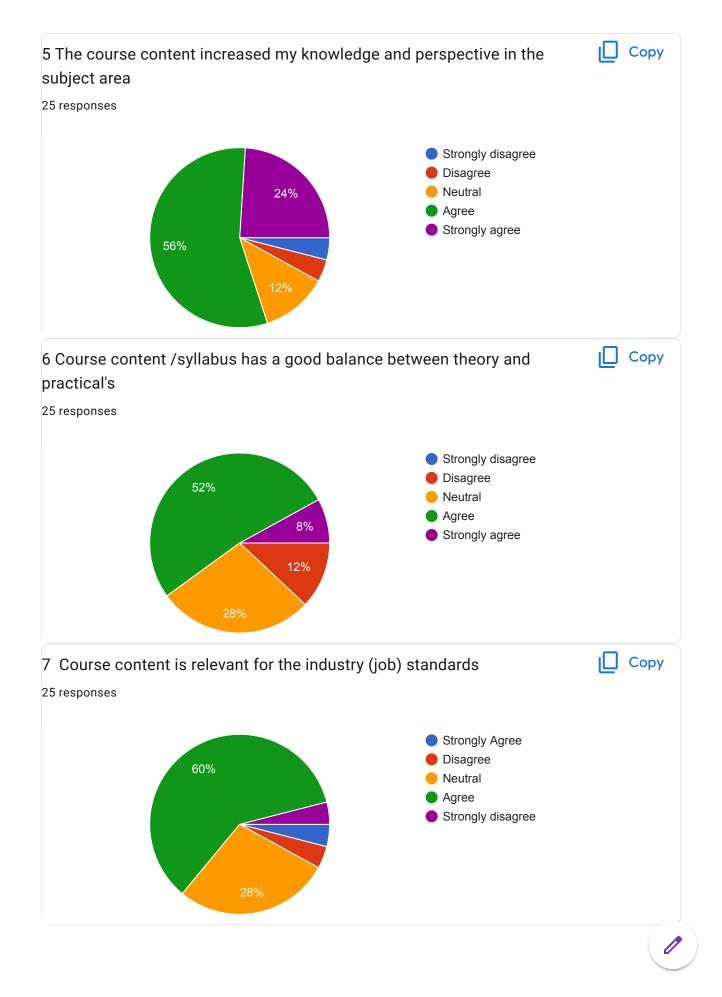
#### Summary:

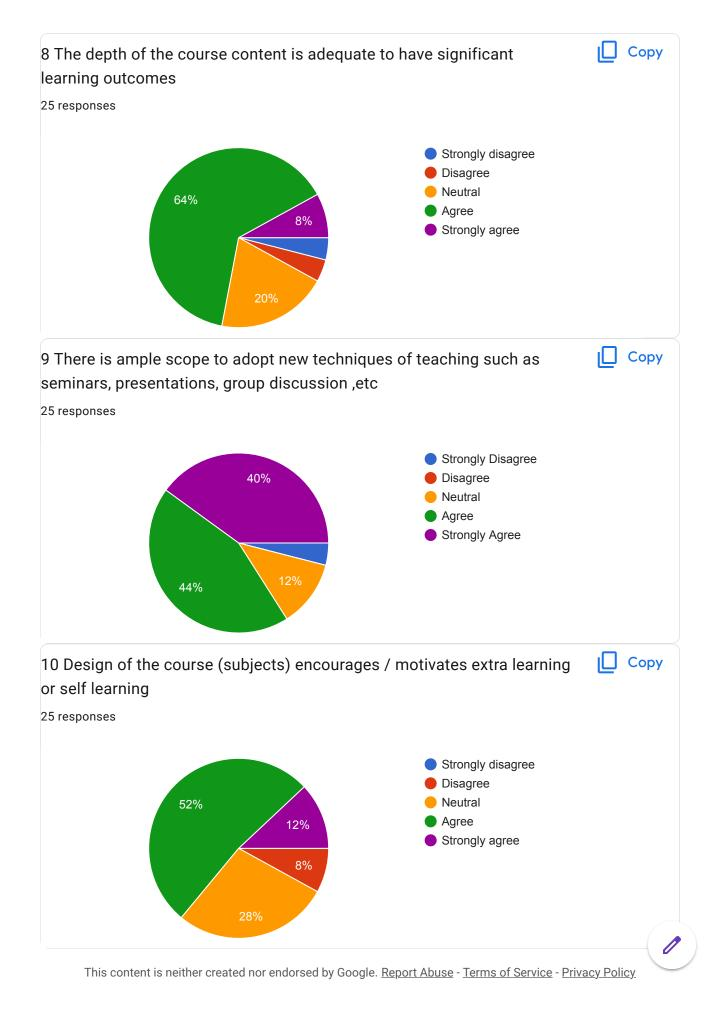
- I. On an average, 95.6% of the students gave good comments on each clinical supervisors of Dr. SR Chandrasekhar Institute of Speech & Hearing.
- II. 3.9% of the students had rated "average" & "below average".











# Google Forms

1